# SPATIAL-TEMPORAL DISTRIBUTION AND SEQUENCE DIVERSITY OF GROUP A HUMAN RESPIRATORY SYNCYTIAL VIRUSES IN KENYA PRECEDING THE EMERGENCE OF ON1 GENOTYPE

JULIA WANGUI<sup>1</sup>, David Nokes<sup>2</sup>, Victor Mobegi<sup>3</sup>, James Otieno<sup>4</sup>, Charles Agoti<sup>4</sup>, Joseph Ngeranwa<sup>1</sup>, and Wallace Bulimo<sup>5</sup>

December 5, 2021

#### Abstract

Background: Human respiratory syncytial virus (HRSV) is a major cause of severe viral acute respiratory illness and contributes significantly to severe pneumonia cases in Africa. Little is known about its spatial-temporal distribution as defined by its genetic diversity. Methods: A retrospective study conducted utilizing archived nasopharyngeal specimens from patients attending outpatient clinics in hospitals located in five demographically and climatically distinct regions of Kenya; Coast, Western, Highlands, Eastern and Nairobi. The viral total RNA was extracted and tested using multiplex real time RT-PCR (reverse transcriptase polymerase chain reaction). A segment of the G-gene was amplified using one-step RT-PCR and sequenced by Sanger di-deoxy method. Bayesian analysis of phylogeny was utilized and subsequently median joining methods for haplotype network reconstruction. Results: Three genotypes of HRSVA were detected; GA5 (14.0%), GA2 (33.1%) and NA1 (52.9%). HRSVA prevalence varied by location from 33% to 13.2% in the Highlands and the Eastern regions respectively. The mean nucleotide diversity ( $Pi(\pi)$ ) varied by genotype: highest of 0.018 for GA5 and lowest of 0.005 for NA1. A total of 58 haplotypes were identified (GA5 10; GA2 20; NA1 28). These haplotypes were introduced into the population locally by single haplotypes and additional subsidiary seeds amongst the GA2 and the NA1 haplotypes. Conclusions: HRSVA was found across all the regions throughout the study period and comprised three genotypes; GA5, GA2 and NA1 genotypes. The genotypes were disproportionately distributed across the regions with GA5 gradually increasing towards the Western zones and decreasing towards the Eastern zones of the country.

### Hosted file

Spatial-temporal distribution and sequence diversity of HRSV\_Main document.doc available at https://authorea.com/users/449617/articles/548112-spatial-temporal-distribution-and-sequence-diversity-of-group-a-human-respiratory-syncytial-viruses-in-kenya-preceding-the-emergence-of-on1-genotype

#### Hosted file

Tables 1.doc available at https://authorea.com/users/449617/articles/548112-spatial-temporal-distribution-and-sequence-diversity-of-group-a-human-respiratory-syncytial-viruses-in-

<sup>&</sup>lt;sup>1</sup>Kenyatta University Graduate School

<sup>&</sup>lt;sup>2</sup>KEMRI-Wellcome Trust Research Programme

<sup>&</sup>lt;sup>3</sup>University of Nairobi

<sup>&</sup>lt;sup>4</sup>Kenya Medical Research Institute (KEMRI) - Wellcome Trust Research Programme

<sup>&</sup>lt;sup>5</sup>KEMRI

kenya-preceding-the-emergence-of-on1-genotype

#### Hosted file

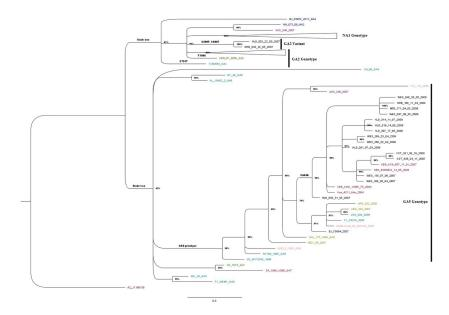
Table 2.doc available at https://authorea.com/users/449617/articles/548112-spatial-temporal-distribution-and-sequence-diversity-of-group-a-human-respiratory-syncytial-viruses-in-kenya-preceding-the-emergence-of-on1-genotype

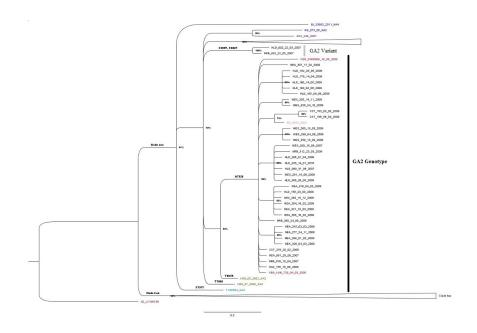
## Hosted file

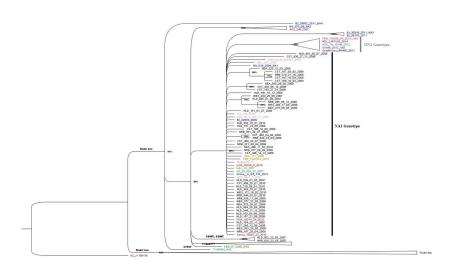
Tables 3.doc available at https://authorea.com/users/449617/articles/548112-spatial-temporal-distribution-and-sequence-diversity-of-group-a-human-respiratory-syncytial-viruses-in-kenya-preceding-the-emergence-of-on1-genotype

#### Hosted file

Tables 4.doc available at https://authorea.com/users/449617/articles/548112-spatial-temporal-distribution-and-sequence-diversity-of-group-a-human-respiratory-syncytial-viruses-in-kenya-preceding-the-emergence-of-on1-genotype







### Hosted file

Haplotype figure 2.doc available at https://authorea.com/users/449617/articles/548112-spatial-temporal-distribution-and-sequence-diversity-of-group-a-human-respiratory-syncytial-viruses-in-kenya-preceding-the-emergence-of-on1-genotype

## Hosted file

Haplotype figure 3.doc available at https://authorea.com/users/449617/articles/548112-spatial-temporal-distribution-and-sequence-diversity-of-group-a-human-respiratory-syncytial-viruses-in-kenya-preceding-the-emergence-of-on1-genotype

# Hosted file

Haplotype figure 4.doc available at https://authorea.com/users/449617/articles/548112-spatial-temporal-distribution-and-sequence-diversity-of-group-a-human-respiratory-

 ${\tt syncytial-viruses-in-kenya-preceding-the-emergence-of-on1-genotype}$